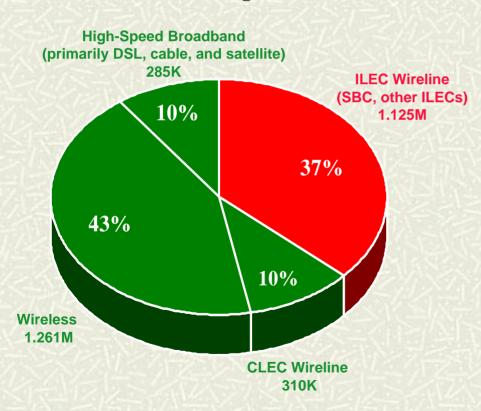
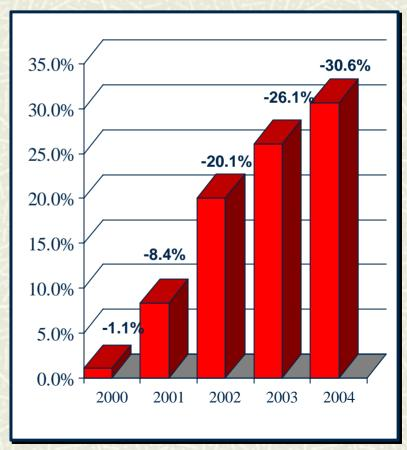
Telecom Market Assessment

Communications Services Subscribership in Kansas *



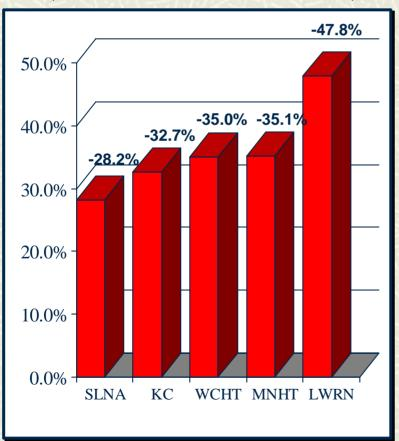
SBC Kansas Cumulative Line Losses



^{*} As of June, 2004

Kansas Telecom Market Assessment (2000 – 2004)

SBC Urban Line Erosion (25K - 400K Access Lines)



SBC Rural Line Erosion (300 – 4,500 Access Lines)

